Boyd Group Services Inc.

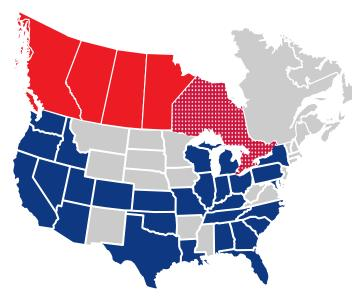


PROFILE

Boyd Group Serivces Inc. ("BGSI"), through its operating company, The Boyd Group Inc. and its subsidiaries ("Boyd" or the "Company"), is one of the largest operators of non-franchised collision repair centers in North America in terms of number of locations and sales. The Company currently operates locations in Canada under the trade name Boyd Autobody & Glass and Assured Automotive, as well as in the U.S. under the trade name Gerber Collision & Glass. The Company is also a major retail auto glass operator in the U.S. under the trade names Gerber Collision & Glass, Glass America, Auto Glass Service, Auto Glass Authority and Autoglassonly.com. In addition, the Company operates a third party administrator, Gerber National Claims Services ("GNCS"), that offers glass, emergency roadside and first notice of loss services. The following is a geographic breakdown of the collision repair locations, including intake centers, and trade names.

COLLISION LOCATIONS

698 Locations Across North America









BOYD AUTOBODY & GLASS (CANADA) ⇒ British Columbia 16 ⇒ Alberta 14

Manitoba 14 ⇒ Saskatchewan 4 **Total Locations** 48

ASSURED AUTOMOTIVE (CANADA)

Ontario 84 **Total Locations**

RBER	COLLISION	& GLASS	(U.S.
\Rightarrow	Michigan		67
\Rightarrow	Illinois		64
\Rightarrow	Florida		62
\Rightarrow	New York		38
\Rightarrow	Washington		37
\Rightarrow	Indiana		36
\Rightarrow	Georgia		30
\Rightarrow	North Carolina		28
\Rightarrow	Ohio		28
\Rightarrow	Arizona		24
\Rightarrow	Colorado		20
\Rightarrow	Wisconsin		18
\Rightarrow	Texas		14
\Rightarrow	Louisiana		13
\Rightarrow	Oregon		12
\Rightarrow	Tennessee		11
-	NA d d		10

California Alabama Nevada Pennsylvania Missouri ⇨ Oklahoma

5

4

4

566

 \Rightarrow Utah \Rightarrow Kentucky Idaho

Kansas

Total Locations

MARKET FACTS

TSX Symbol: BYD.TO

Close Price (August 12, 2020): \$215.40

52-week Range: \$125.01-231.52

Shares Outstanding: 21.5M

Market Capitalization: \$4,631.1M

Annualized Distribution (per unit): \$0.552

Current Yield: 0.3%

MANAGEMENT

Tim O'Day President & CEO

Pat Pathipati

Executive Vice President & CFO

Brock Bulbuck Executive Chair

DIRECTORS

Allan Davis (Independent Chair) **Dave Brown Brock Bulbuck** Rob Gross John Hartmann Violet A.M. Konkle Tim O'Day William Onuwa Sally Savoia

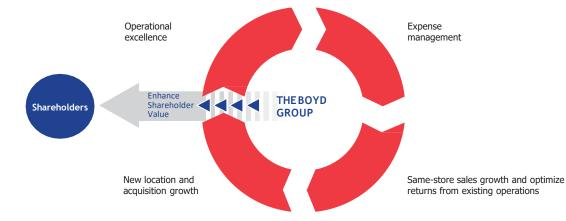
CONTACT INFORMATION

Corporate Headquarters The Boyd Group Inc. 1745 Ellice Avenue, Unit C1 Winnipeg, Manitoba R3H 1A6

Tel: 204·895·1244 Fax: 204-895-1283 info@boydgroup.com

www.boydgroup.com

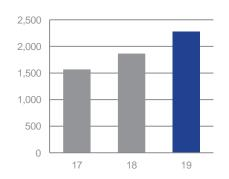
BUSINESS STRATEGY



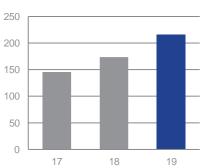


FINANCIAL SUMMARY

SALES (millions)



ADJUSTED EBITDA* (millions)



*Adjusted EBITDA for 2019 is shown on a Pre-IFRS 16 basis for comparative purposes. Post-IFRS 16 Adjusted EBITDA was \$319.9 for the year ended December 31, 2019.

Three months ended

Six months ended

(in C\$ millions, except per unit/share and % amounts)	June 30, 2020	June 30 , 2019	June 30, 2020	June 30 , 2019
Sales	\$426.5	\$572.5	\$1,054.8	\$1,130.4
Gross Profit	\$199.6	\$262.8	\$480.9	\$515.7
Adjusted EBITDA*	\$49.2	\$80.1	\$130.6	\$158.4
Adjusted EBITDA Margin*	11.5%	14.0%	12.4%	14.0%
Adjusted Net (Loss) Earnings*	\$(6.9)	\$23.5	\$13.3	\$51.6
Adjusted Net (Loss) Earnings per unit/share *	\$(0.33)	\$1.18	\$0.65	\$2.60

^{*}Adjusted EBITDA and Adjusted Net Earnings are not calculations defined under IFRS. Adjusted EBITDA for Q2 2020 and Q2 2020 are shown on a post-IFRS 16 basis. See the BGSI's Q2 2020 MD&A for more information.

INVESTOR RELATIONS

Tim O'Day President & CEO Boyd Group Services Inc. 847-410-6002 tim.oday@boydgroup.com

Pat Pathipati **Executive Vice President & CFO** Boyd Group Services Inc. 204-895-1244 pat.pathipati@boydgroup.com

Craig MacPhail **Investor Relations** 416.586.1938 cmacphail@national.ca

ANALYST COVERAGE

Chris Murray AltaCorp Capital

Jonathan Lamers BMO Capital Markets

Matt Bank

CIBC World Markets

Jeff Fenwick Cormark Securities

David Newman Desjardins

Kate McShane Goldman Sachs & Co.

Bret Jordan Jefferies

Furaz Ahmad Laurentian Bank Securities

Zachary Evershed National Bank Financial

Steve Hansen Raymond James

Steve Arthur **RBC Capital Markets**

Michael Doumet Scotia Capital

Maggie MacDougall Stifel GMP

Daryl Young **TD Securities**

SUMMARY

STABILITY







- Strong balance sheet
- Insurer preference for MSOs
- Recession resilient
- √ US\$39.4 billion fragmented industry
- High ROIC growth strategy
- Market leader/consolidator in North America

Strong focus on enhancing our shareholders' value

- Cash dividends/ conservative payout ratio
 - 5-year total shareholder return of 336.94%

SHAREHOLDER VALUE